
# **HERG<sup>®</sup>1华1**义

## JDZ10-3/6/12(RZL-12) Voltage Transformer

#### Summary

The potential transformers of the types RZL(JDZ)10-3/6/12A(B) are single phase, casting resin insulted and full enclosed products. They are used for metering electric energy, voltage control and relay protection in the electric non-usefrl-groundd neutral system up to rated frequency 50Hz or 60Hz and rated voltage 3kV, 6kV and 12kV. The transformers can be executed according to the standards IEC 60044-2 and GB1207-2006.



#### Structure feature

These potential transformers are casting resin insulated, fully enclosed type. The iron core and winding are casting together, It is small and light. The secondary outlet line is wrapped by outlet box and has three exits with different direction feed lines.

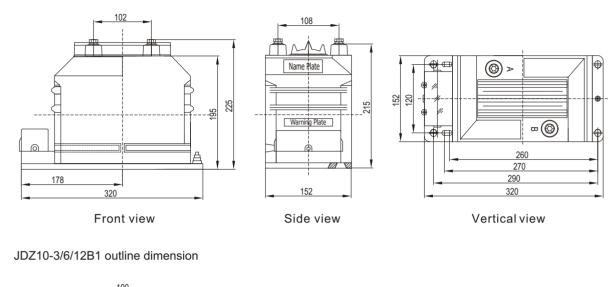
#### Technical specification

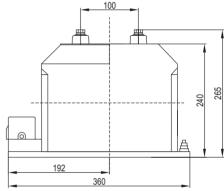
- 1. The potential voltage transformers are in accordance with IEC60044-2 "potential transformer" standards;
- 2. Power factor of load: COS  $\phi$  =0,8(lagging);
- 3. Surface creepage distance: the product accords with the request of class II ;
- 4. The other technical data see following table.

Туре	Rated voltage ratio(V)	Frequency (Hz)	Accuracy class and rated output(VA)					Rated insulation	Remark
			0.2	0.5	1	6P	output(VA)	level(kV)	
JDZ12-3A1	3000/100	50,60	15	30	60		150	3.6/25/40	
JDZ12-3A2									
JDZ12-6A1	6000/100		15	30	60		150	7.2/32/60	
JDZ12-6A2									
JDZ10-12A1	11000/110		15	30	60	0 150 12/42/75	150	12/42/75	
JDZ10-12A2			15	50	00		12/42/13	The same	
JDZ12-3B1	3000/100		25	50	90		300	3.6/25/40	as RZL10
JDZ12-3B2			40	100	150		500		
JDZ12-6B1	6000/100		25	50	90		300	7.2/32/60	
JDZ12-6B2			40	100	150		50O		
JDZ10-12B1	11000/110		25	50	90		300	12/42/75	
JDZ10-12B2			40	100	150		500		
JDZX12-3AG	3000//3/110//3/110/3			40	60	50	150	3.6/25/40	
JDZX12-6AG	6000/√3/100/√3/100/3			40	60	50	150	7.2/32/60	
JDZX10-12AG	11000//3/110//3/110/3			40	60	50	150	12/42/754	
JDZX12-3BG	3000/√3/100/√3/100/3			50	90	50	400	3.6/25/40	
JDZX12-6BG	6000/√3/100/√3/100/3			50	90	50	400	7.2/32/60	
JDZX10-12BG	11000//3/110//3/110/3			50	90	50	400	12/42	

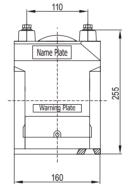
### **Outline dimension**

#### JDZ10-3/6/12A1 outline dimension

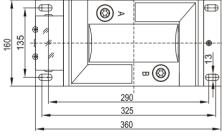




Front view



Side view



Vertical view

#### JDZ10-3/6/12B2 outline dimension

